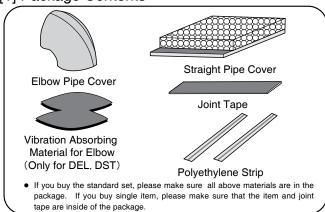
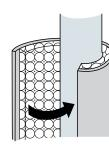
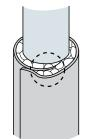
DB Cover DC-5000L Installation Guide

[1] Package Contents



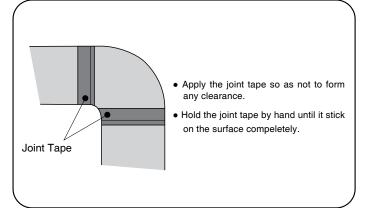
[3] Installation of Straight pipe





- Wrap the pipe with DB cover for straight pipe
- Remove the release liner of double-coated tape at the edge of the cover
- Wrap the pipe cover as overlapping the sound absorption layer

[4] Conjunction of Elbow with Straight Pipe



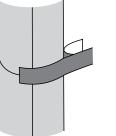
[2] Installation of Elbow Pipe

Regarding the elbow integrated with PVC pipe, put the sleeve in as-is.

DO NOT leave the integrated elbow ourside, and storage it the place with direct sunlight.

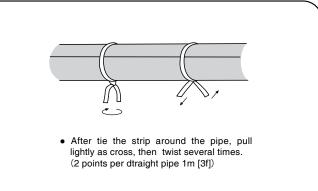
 If slideing up/down the cover after installation or there is a pipe socket, wrap the cover as putting together the sound absorbtion

layer.

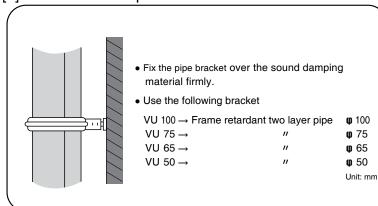


 Apply the joint tape with peeling the release liner Hold the joint tape by hand until it stick on the surface completely

[5] Fixing Up Polyethylene Strip



[6] Attachment of Pipe Bracket



NITTO DENKO GROUP